SCM-11

Eleventh International Symposium on the Separation and Characterization of Natural and Synthetic Macromolecules





PROGRAMME

Rhone Events & Congress Centre
Amsterdam
The Netherlands





Inventors of Field-Flow Fractionation



Separate and characterize proteins, nanoparticles, macromolecules, and vesicles with our unique and flexible FFF platform for:

- Asymmetrical Flow FFF
- Electrical Asymmetrical Flow FFF
- Centrifugal FFF
- Thermal FFF

For advanced analysis and direct access to molar mass, size, charge, structure, conjugation and elemental speciation our platform allows hyphenation with:

- Multi-Angle Light Scattering (MALS)
- Dynamic Light Scattering (DLS)
- Mass Spectrometry (MS)
- Size Exclusion Chromatography (SEC)
- Intrinsic Viscometry

www.postnova.com

Mission

SCM-11 is the premier meeting on polymer analysis!

It brings together scientists and industrial experts, who share an interest in the separation and characterization of "large" molecules. It offers a platform to interact, to discuss subjects of mutual interest, and to discover new synergies.

SCM-11 is organized by a team from the University of Amsterdam and the Vrije Universiteit, collaborating in the Centre for Analytical Sciences Amsterdam (CASA).



Organizing committee

Peter Schoenmakers

Bob Pirok

Laura Bastiaans-Tomé

Tom Aalbers

Arian van Asten

Guusje van Schaick

Kevin Jooß

Saer Samanipour

Govert Somsen

Eva de Rijke

Aleksandra Chojnacka

Pascal Camoiras González

Andrea Gargano

Jesper Ruiter

Alina Astefanei





Recycled Materials:

Characterization &

Detection of Contaminants

Tools to meet the analytical challenges of our time:

FOR OUR ENVIRONMENT AND SUSTAINABILITY



Micro- and Nano Plastics: Identification and Quantification



Biopolymer Characterization



RX-3050TR TANDEM **U-REACTOR**



POLYMER AND ADDITIVE LIBRARIES & SEARCH SOFTWARE



EGA/PY-3030D PYROLYZER



Aging and Stability: **Degradation and Deterioation**



Renewable Energy: **Biomass and Catalysts**

Sponsors















Stichting Caesar

vitroTEM

Graphene liquid cells at a click

At VitroTEM, we specialize in the manufacturing and marketing of the state-of-the-art Naiad system, which fabricates graphene liquid cells. These cells enable dynamic analysis of materials and processes in real time at unprecedented resolution within standard electron microscopy systems.



Naiad GLC fabication system

High resolution LPEM imaging GLCs assembly in 3 minutes GLC density: 10-100/µm High-yield production st and beam sensitive samples

Low contrast and beam sensitive samples







Scientific Committee

Patrice Castignolles (France)

Laurence Charles (France)

Garry Corthals (The Netherlands)

Gert Desmet (Belgium)

Albena Lederer (Germany)

Antje Potthast (Austria)

Wolfgang Radke (Germany)

Anouk Rijs (The Netherlands)

André Striegel (USA)

Industrial Advisory Board

Mubasher Bashir (Dow Chemical)

Leon Coulier (DSM-Firmenich)

Rob Edam (Shell)

Paul Ferguson (AstraZeneca)

Karin Lubbers (Polpharma Biologics)

Anthony Ndiripo (Sabic)

Ron Peters (Covestro)

Harry Philipsen (DSM)

Masashi Serizawa (Mitsubishi)

Bastiaan Staal (BASF)

Wednesday morning January 22 Ephesus Room

Opening

9:30 Peter Schoenmakers

Plenary Session

Chair: Govert Somsen

- 9:40 PL1 Packaging design from perspective of circularity
 Roland ten Klooster (CircularPlasticsNL, The Netherlands)
- 10:10 PL2 Pushing the limits of chromatography to characterize complex biopharmaceutical products

 Davy Guillarme (University of Geneva, Switzerland)
- 10:40 Young Scientist Award Lecture
 OR01 Coupling tandem mass spectrometry with ion mobility towards
 parallelization of synthetic polymer sequencing
 Isaure Sergent (Aix Marseille University, France)
- 11:00 Break Exhibition opens Poster mounting

Chair: Jana Falkenhagen

- 11:30 KN01 Dispersity and beyond: heterogeneity of polymers in terms of molar mass, but also chemical composition or branching
 Patrice Castignolles (Sorbonne Université, Paris, France)
- 12:00 OR02 Anionic charge distribution chromatography (ACDC) of nanoparticles
 Ton Brooijmans (Covestro, Waalwijk, The Netherlands)
- 12:20 OR03 Polyolefin recycling challenges and opportunities from an analytical perspective

 Jan-Hendrik Arndt (Fraunhofer LBF, Darmstadt, Germany)
- 12:40 OR04 Analytical sciences as enablers for high-value chemical recycling of composite materials
 - Jasmijn Ruijgrok (Inholland University of Applied Science, Amsterdam, The Netherlands)
- 13:00 Lunch Exhibition Posters
 EDESSA ROOM

Wednesday morning January 22 Palmyra Room

Chair: A	Anouk Rijs
11:30	OR5 Advancing mRNA analysis: exploring possibilities of ion-pairing RPLC Jonathan Maurer (University of Geneva, Switzerland)
11:50	OR6 Structural characterisation of oligonucleotides using infrared action spectroscopy inside a mass spectrometer Kevin Hes (Vrije Universiteit, Amsterdam, The Netherlands)
12:10	OR7 Development of multiple heart-cutting 2D-LC-MS for oligonucleotide impurity profiling while preserving high-order structure Quang-Dong Bui (Free University Brussels, Belgium)
12:30	KNO2 Advancing polymer and nanoparticle analysis in pharmaceutical development Shijia (Sara) Tang (Genentech, South San Francisco, California, USA)
13.00	Lunch – Exhibition – Posters

Wednesday morning January 22 Edessa Room

TUTORIALS

Chairs: Thomas Holmark and Jasmin Schwarte

- 11:30 TU1 Challenges in plastic circularity and the role of analytical sciences therein Harry Philipsen (Envalior, Geleen, The Netherlands)
- 13:00 Lunch Exhibition Posters
 EDESSA ROOM

EDESSA ROOM

Wednesday afternoon		January 22	Ephesus Room		
13:00	Lunch – Exhibition – Posters EDESSA ROOM				
13:30	Vendor seminar Waters – Wyo	att			
Chair: Harry Philipsen					
14:00	OR08 Cloud point analysis and big data as a potential alternative to SEC Bastiaan Staal (BASF, Ludwigshafen, Germany)				
14:20	OR09 Finding the optimal gradient program: a comparison of optimization algorithms in automated method development Gerben van Henten (University of Amsterdam, The Netherlands)				
14:40	KN03 The power of 2D-LC for solving complex problems in the chemical industry Mubasher Bashir (Dow Chemical, Terneuzen, The Netherlands)				
15:10	Poster session 1 (odd posters EDESSA ROOM	presented)			
Chair: André Striegel					
16:40	SotA2 Analytical degradation f polymers Laurence Charles (Aix Marseille		nsoluble synthetic		
17:20	KN05 Going big: HRMS-hypher complex proteoforms over 100 Andrea Gargano (University of	kDa			
17:50	INTERACTIVE SESSION (with a Mimi den Uijl and Peter Schoe	•			

EDESSA ROOM

19:00 Close

Wednesday afternoon

January 22

Palmyra Room

13:00 Lunch – Exhibition – Posters
EDESSA ROOM

Chair: Rob Edam

- 14:00 KN04 Simplify to characterize: probing protein interactions by ion mobility-mass spectrometry hyphenated with IR action spectroscopy Anouk Rijs (Vrije Universiteit, Amsterdam, The Netherlands)
- 14:30 SotA1 Exploring the structure/function relationship of therapeutic antibodies by LC and MS Koen Sandra (RIC, Kortrijk, Belgium)
- 15:10 Poster session 1 (odd posters presented)
 EDESSA ROOM



Chair: Kevin Jooß

- 16:40 KN06 Advancing HIC method development Sebastiaan Eeltink (Free University Brussels, Belgium)
- 17:10 OR10 Middle-up and intact protein separations of glycoforms of monoclonal antibodies with acrylamide-based hydrophilic interaction chromatography mass spectrometry

Annika van der Zon (University of Amsterdam, The Netherlands)

- 17:30 OR11 Microfluidic capillary electrophoresis mass spectrometry for rapid charge-variant and glycoform assessment of monoclonal antibody biosimilar candidates
 - Ruben Cageling (Polpharma Biologics, Utrecht, The Netherlands)
- 17:50 INTERACTIVE SESSION (with drinks and snacks)
 Mimi den Uijl and Peter Schoenmakers
 EDESSA ROOM
- 19:00 Close

13:00 Lunch – Exhibition – Posters

TUTORIALS

Chairs: Ziran Zhai and Thandekile Siwela

- 14:20 TU2 Temperature responsive polymers as stationary phases for greener liquid chromatography: present practices, prospects and pitfalls

 Frederic Lynen (Ghent University, Belgium)
- 15:10 Poster session 1 (odd posters presented)



Chairs: Luca Tutiš and Miché Daniels

- 16:50 TU3 Quantitative polymer analysis of LC(×LC) and LC-MS data
 Tijmen Bos (University of Amsterdam, The Netherlands)
- 17:50 INTERACTIVE SESSION (with drinks and snacks)
 Mimi den Uijl and Peter Schoenmakers
 EDESSA ROOM
- 19:00 Close



3 YEARS

Tools to meet the analytical challenges of our time:

FOR OUR ENVIRONMENT AND SUSTAINABILITY



Biopolymer Characterization



Micro- and Nano Plastics: Identification and Quantification



RX-3050TR TANDEM µ-REACTOR



POLYMER AND ADDITIVE LIBRARIES & SEARCH SOFTWARE



EGA/PY-3030D PYROLYZER



Recycled Materials: Characterization & Detection of Contaminants



Renewable Energy: Biomass and Catalysts



Aging and Stability: Degradation and Deterioation

Chair: Gert Desmet SotA3 A portrait of the polymer as a young molecule – challenges and 9:00 adventures in oligomeric SEC André Striegel (NIST, Gaithersburg, MD, USA) 9:40 KN07 High-resolution polymer separation Gino Groeneveld (University of Amsterdam, The Netherlands) Coffee/Tea - Exhibition - Posters 10:10 Chair: Laurence Charles KN09 Analysis of polysaccharide mixtures: challenges and possibilities 11:00 Daniel Wefers (Martin Luther University, Halle, Germany) 11:30 OR14 Reimagining cellulose SEC analysis: the power of DMSO activation Ivan Melikhov (BOKU University, Vienna, Austria) OR15 Characterization and comparison of nitrocellulose in smokeless powders 11:50 Rick van den Hurk (University of Amsterdam, The Netherlands) 12:10 KN10 Crime at the macromolecular level - where perpetrators and polymers meet Arian van Asten (University of Amsterdam, The Netherlands)

January 23

Ephesus Room

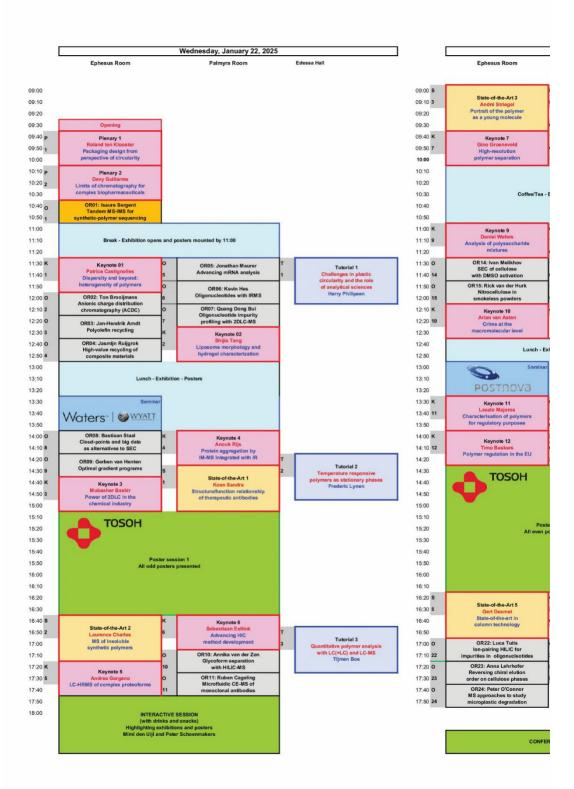
Thursday morning

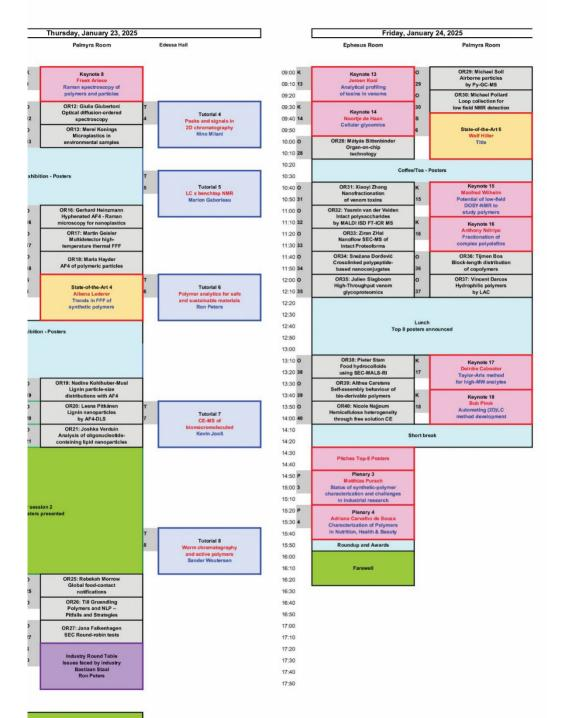
12:40 Lunch – Exhibition – Posters
EDESSA ROOM

Thursday morning January 23 Palmyra Room

Chair: V	Volf Hiller
9:00	KN08 Raman spectroscopy of polymers: Advanced Raman modes for higher sensitivity, selectivity, and imaging speed Freek Ariese (Vrije Universiteit, Amsterdam, The Netherlands)
9:30	OR12 Optical diffusion-ordered spectroscopy: adding size to optical spectroscopy) Giulia Giubertoni (University of Amsterdam, The Netherlands)
9:50	OR13 Comparison of Raman- and fluorescence techniques for detection and identification of microplastics in environmental samples Merel Konings (Vrije Universiteit, Amsterdam, The Netherlands)
10:10	Coffee/Tea – Exhibition – Posters
Chair: A	lina Astefanei
11:00	OR16 Hyphenation of field-flow fractionation and Raman microscopy for the analysis of submicroplastics Gerhard Heinzmann (Postnova Analytics, Landsberg, Germany)
11:20	OR17 Multidetector high temperature thermal field flow fractionation – a gamechanger in the characterization of complex polyolefins Martin Geisler (Leibnitz IPF, Dresden, Germany)
11:40	OR18 Asymmetric flow field-flow fractionation as a tool for analysis of environmental fate of polymeric particles Maria Hayder (University of Amsterdam, The Netherlands)
12:00	SotA4 Trends in field flow fractionation for the characterization of synthetic polymers Albena Lederer (Leibnitz IPF, Dresden, Germany and Stellenbosch University South Africa)

12:40 Lunch – Exhibition – Posters EDESSA ROOM





Thursday morning

January 23

Edessa Room

TUTORIALS

10:10

Chair: Sanne Boot and Felicia Cilenov

9:30 TU4 Evaluation of the relationship between peak and signal characteristics and the performance of common peak-detection methods in comprehensive two-dimensional chromatography

Nino Milani (University of Amsterdam, The Netherlands)

Coffee/Tea - Exhibition - Posters

Chair: Raya Sadighi and Chiara Kennedy

10:30 TU5 How to get the most out of LC × benchtop NMR?

Marion Gaborieau (Karlsruhe Institute of Technology, Germany)

Special session on regulation

Chair: Guusje van Schaick and Rebecca Gibkes

12:00 TU6 The role of polymer analytics to ensure safe and more sustainable materials

Ron Peters (Covestro, Waalwijk, The Netherlands)

12:40 Lunch – Exhibition – Posters

Advance Book Information



All information is subject to change without notice

Publisher: Royal Society of Chemistry

ISBN: HB 9781837671038

PDF 9781837674824

EPUB 9781837674831 £80.00 | \$110.00 | €100.00

Publication 07 May 2025

Date:

Price:

Target College/higher education,, Audience: Professional and scholarly

Size: 234 x 156 (Royal 8vo) mm

Pages: 753 BIC: PNF

THEMA: PNF, 4CT, 4TC

Analytical Separation Science

Bob W J Pirok University of Amsterdam, The Netherlands
Peter J Schoenmakers University of Amsterdam, The Netherlands

Synopsis

There is a pervasive need for analytical separations in many fields of science and in many different industries. This book teaches (almost) all the important aspects of analytical separation sciences to students and practicing analysts. For those new to separation science, it features basic modules in which fundamental concepts and analytical practice are described. Master modules provide more in-depth treatments intended for graduate students. Advanced modules bring the reader to the current frontiers of separation sciences and encourage further reading. Emphasis is on the main analytical separation techniques of gas chromatography, liquid chromatography and capillary electrophoresis, but due attention is paid to a number of other methods and to sample preparation. Knowledge on statistics and chemometrics is provided. Finally, the book describes how a sound understanding can be used to successfully develop optimal separation methods.

Key Features and Highlights

- Covers a very broad range of separation methods across three different levels, from (vocational) BSc to analytical scientists. Will also be of interest to researchers in industrial settings.
- Divided into modules that meet the needs of lecturers, who can design their courses to suit their students and their own competences or preferences.
- Established authors that have taught, and will continue to teach, the subjects that will be treated in this book.

Brief Contents

- · Fundamentals of Chromatography
- Gas Chromatography
- Liquid Chromatography
- Size-based Separations
- Capillary Electrophoresis
- · Supercritical Fluid Chromatography
- · Multi-dimensional Chromatography
- Sample Preparation
- Data Analysis
- · Method Development and Optimization

To order

For UK, Europe and ROW, please contact Ingram Publisher Services UK: Ingram Publisher Services UK | 1 Dettic Avenue | Rookstey | Milton Keynes | MK13 BLD | UK

Customers in North and South America, please contact Ingram Publisher Services:

Tel: 44(0)1752 202301 Email: ipsuk.customercare@ingramcontent.com

Ingram Publisher Services | Customer Service | Box 631 | 14 Ingram Blvd | La Vergne | TN 37086 | USA

Tel: +1 (866) 400 5351 Fax: +1 (800) 838 1149 Email: ips@ingramcontent.com Registered charity number 207890 www.rsc.org/books



Thursday afternoon January 23 **Ephesus Room** Lunch – Exhibition – Posters 12:40 **EDESSA ROOM** 13:00 Vendor seminar Postnova **Special session on regulation** Chair: Mubasher Bashir 13:30 KN11 Analytical characterisation of polymers for regulatory purposes Laszlo Majoros (ECHA European Union, Helsinki, Finland) KN12 Polymer regulation in the EU: a polymer chromatography viewpoint on 14:00 what to expect Timo Beskers (BASF, Ludwigshafen, Germany) Poster session 2 (even posters presented) 14:30 **EDESSA ROOM** Chair: Sebastiaan Feltink 16:20 SotA5 State-of-the-art in column technology Gert Desmet (Free University Brussels, Belgium) 17:00 OR22 Ion-pairing hydrophilic interaction chromatography for resolving deaminated impurities in therapeutic phosphorothioated oligonucleotides Luca Tutiš (University of Amsterdam, The Netherlands) OR23 Elution revolution: reversing chiral compound elution on cellulose-based 17:20 stationary phases in high-performance liquid chromatography by swapping Dfor L-cellulose Anna Lehrhofer (BOKU University, Vienna, Austria) 17:40 OR24 Advanced mass-spectrometry approaches to study microplastic degradation

Peter O'Connor (University of Warwick, Coventry, UK)

Thursday afternoon

January 23

Palmyra Room

12:40 Lunch – Exhibition – Posters
EDESSA ROOM

Chair: Albena Lederer

- 13:30 OR19 Journey to accurate lignin particle size distributions with asymmetric flow flied-flow fractionation

 Nadine Kohlhuber Musl (BOKU University, Vienna, Austria)
- 13:50 OR20 Size profiling of lignin nanoparticles by AF4-DLS Leena Pitkänen (Aalto University, Aalto, Finland)
- 14:10 OR21 Analysis of size and drug loading of oligonucleotide-containing lipid nanoparticles by online size-exclusion chromatography coupled to hydrophilic interaction chromatography Joshka Verduin (Vrije Universiteit, Amsterdam, The Netherlands)
- 14:30 Poster session 2 (even posters presented)
 EDESSA ROOM



Special session on regulation

Chair: Anthony Ndiripo

- 16:20 OR25 Global food contact notifications of polymeric materials and supporting analytical techniques
 Rebekah Morrow (Intertek Assuris, Boca Raton, FL, USA)
- 16:40 OR26 Characterization and quantification of polymers and NLP pitfalls and strategies
 - Till Gruendling (BASF, Ludwigshafen, Germany)
- 17:00 OR27 Challenges of SEC and the necessity of round robin tests
 Jana Falkenhagen (BAM, Berlin, Germany)
- 17:20 INDUSTRY ROUND TABLE

 Coordinated by Bastiaan Staal (BASF) and Ron Peters (Covestro)

Thursday afternoon

January 23

Edessa Room

TUTORIALS

Chair: Thomas Holmark and Jasmin Schwarte

13:50 TU7 Capillary electrophoresis – mass spectrometry for biomacromolecular analysis

Kevin Jooß (Vrije Universiteit, Amsterdam, The Netherlands)

14:30 Poster session 2 (even posters presented)



Chair: Gerben van Henten and Merel Konings

15:40 TU8 Active polymers: from living blobs to worm chromatography
Sander Woutersen (University of Amsterdam, The Netherlands)

THE SCM-11 WORKFORCE

- Alexandra Chojnacka
- Tom Aalbers
- Jelle Alderden
- Laura Bastiaans-Tomé
- Daniël van Beekhuizen
- Thijs Beekwilder
- Daniël Bertram
- Lars de Bie
- Mátyás Bittenbinder
- Sanne Boot
- Tijmen Bos
- Ceyda Bulut
- Ruben Cageling
- Pascal Camoiras Gonzalez
- Althea Carstens
- Felicia Cilenov
- Miché Daniels
- Kyndra Farrow
- Rebecca Gibkes
- Gino Groeneveld
- Maria Hayder
- Kevin Hes

- Thomas Holmark
- Rick van den Hurk
- Chiara Kennedy
- Merel Konings
- Antonia Kritsima
- Esmee van der Lingen
- Jiaxing Liu
- Ebru Memet
- Nino Milani
- Raya Sadighi
- Guusie van Schaick
- Jasmin Schwarte
- Thandekile Siwela
- Julien Slagboom
- Luca Tutiš
- Chuck van der Veen
- Joshka Verduin-Weijers
- Amélie Willemse
- 7iran 7hai
- Xiaoyi Zhang
- Annika van der Zon

Friday morning		January 24	Ephesus Room
Chair: L	eon Coulier		
9:00	KN13 Analytical profiling of toxins in venoms for evoking zebrafish paralysis with parallel assessment of ion channel modulation Jeroen Kool (Vrije Universiteit, Amsterdam, The Netherlands)		
9:30	KN14 Cellular glycomics: zooming-in at the cell surface Noortje de Haan (Leiden University Medical Centre, The Netherlands)		
10:00	activities of snake vend	using organ-on-chip technolog oms on endothelial tubules rije Universiteit, Amsterdam,	
10:20	Coffee/Tea – Posters		
Chair: k	Karin Lubbers		
10:40	toxins hitting muscarin	nanofractionation analytics for ic receptors iversiteit, Amsterdam, The Ne	
11:00	ICR MS	terization of intact polysaccha (Leiden University Medical Co	•
11:20	Intact Proteoforms and	rclusion Chromatography – No I Protein Complexes If Amsterdam, The Netherland	
11:40	polypeptide-based nan	alytical platform for characted oconjugates ymer Therapeutics Lab, Valend	•
12:00	OR35 High-throughput	venom glycoproteomics	

Julien Slagboom (Vrije Universiteit, Amsterdam, The Netherlands)

12:20 Lunch – Top-8 posters announced

Friday morning January 24 Palmyra Room Chair: Patrice Castignolles 9:00 OR29 "Up in the air" – the plastics we breath... (and measure at nanogram sensitivity by Py-GC/MS) Michael Soll (Frontier Laboratories, Essen, Germany) OR30 Implementation of slow- and stop-flow without external loop collection 9:20 to widen the scope for low field NMR detection in 1-D HPLC Michael Pollard (Karlsruhe Institute of Technology, Germany) SotA6 - DOSY – a powerful tool for the separation and characterization of 9:40 polymers and the determination of molar masses Wolf Hiller (TU Dortmund, Germany) 10:20 Coffee/Tea - Posters Chair: Ron Peters KN15 Potential of DOSY NMR at low field (90 MHz) to determine polymer 10:40 molar masses and explore their chemical heterogeneity Manfred Wilhem (Karlsruhe Institute of Technology, Germany) 11:10 KN16 Application of several strategies and tactics in the fractionation of complex polyolefins using advanced tools coupled to information rich detectors Anthony Ndiripo (SABIC, Geleen, The Netherlands) OR36 Determining block-length distributions of co-polymers 11:40 Tijmen Bos (University of Amsterdam, The Netherlands)

Lunch – Top-8 posters announced

12:00

12:20

(LAC)

OR37 Analysis of hydrophilic polymer by liquid adsorption chromatography

Vincent Darcos (IBMM, University of Montpellier, Montpellier, France)

Chair: A	andrea Gargano
13:10	OR38 Characterization of food hydrocolloids using SEC-MALS-RI Pieter Stam (DSM-Firmenich, Delft, The Netherlands)
13:30	OR39 Investigation of the molecular structure and self-assembly behaviour of bio-derivable polymers using advanced analytical techniques Althea Carstens (Stellenbosch University, South Africa)
13:50	OR40 Detection of hemicellulose and insights into chemical heterogeneity through free solution capillary electrophoresis Nicole Najjoum (Sorbonne Université, Paris, France)
14:10	Short break
Chair: F	Peter Schoenmakers
14:30	Pitches Top-8 posters
14:50	PL3 The Trends in polymer analysis and characterization - An industry perspective Matthias Pursch (Dow Chemical, Wiesbaden, Germany)
15:20	PL4 Characterization of Polymers in Nutrition, Health & Beauty Adriana Carvalho de Souza (DSM-Firmenich, The Netherlands)
15:50	Round up and Awards
16:00	Farewell (drinks)

Friday afternoon January 24 Ephesus Room

Friday afternoon January 24 Palmyra Room Chair: Wolfgang Radke 13:10 KN17 Application of the Taylor-Aris method for high-molecular weight analytes KN17 – Deirdre Cabooter (KU Leuven, Belgium) 13:40 KN18 Multi-task Bayesian optimization for automating (2D-)LC method development Bob Pirok (University of Amsterdam, The Netherlands)

14:10 Short break
Programme continues in the Ephesus Room

Sponsored by Tosoh



Wednesday from 15:10-16:40 – Poster session 1: odd numbered posters presented.

Thursday from 14:30-16:20 – Poster session 2: even numbered posters presented.

Friday 12:20 – Top-8 posters announced.

Friday from 14:30-14:50 – Poster pitches of Top-8 posters (2 min each).

PO01 Chemometric strategies for characterization and optimization of oligonucleotide separations

Sanne Boot (University of Amsterdam, The Netherlands)

POO2 Characterization of monoclonal antibody charge variants under near-native separation conditions using nanoflow sheath liquid capillary electrophoresis-mass spectrometry

Annika van der Zon (University of Amsterdam, The Netherlands)

PO03 Agglomeration of nanoplastics in the human digestive tract by AF4 and light scattering techniques

Maria Hayder (University of Amsterdam, The Netherlands)

PO04 – Generation of metabolite-like compounds from n,n-dimethylpentylone using hydrogen peroxide

Jiaxing Liu (Vrije Universiteit, Amsterdam, The Netherlands)

PO05 – Revealing extensive glycoform diversity OF C1-INH by integrated mass spectrometric approaches

Sigourney Karijodikoro (LUMC, Leiden, The Netherlands)

PO06 — High-resolution impurity profiling and oligonucleotide conformation preservation by multiple heart-cutting 2D-LC-MS

Quang-Dong Bui (Free University Brussels, Belgium)

PO07 – Exploring liquid chromatography modes for therapeutic phosphorothioated oligonucleotide diastereomer profiling

Antonia Kritsima (University of Amsterdam, The Netherlands)

PO08 – Insight in stability, unfolding, and aggregation of cross-linked protein by collisional induced activation and ion mobility mass spectrometry

Raya Sadighi (Vrije Universiteit, Amsterdam, The Netherlands)

PO09 - Identifying θ -2-glycoprotein-1 conformations with native anion-exchange chromatography – mass spectrometry

Daniël Bertram (Vrije Universiteit, Amsterdam, The Netherlands)

PO10 – Combining asymmetric flow field-flow fractionation with Py-GC/MS for analysis of nanoplastics

Maria Hayder (University of Amsterdam, The Netherlands)

PO11 – Separation and characterization of high molar mass polymers using thermal field-flow fractionation hyphenated with triple detection

Gerhard Heinzmann (Postnova Analytics, Landsberg, Germany)

PO12 – A multimodal analytical platform for characterization of crosslinked polypeptidebased nanoconjugates

Snežana Đorđević (Polymer Therapeutics Lab, Valencia, Spain)

PO13 – Advanced characterization of iron oxide nanoparticles by asymmetric flow field-flow fractionation and X-ray diffraction

Maria Marioli (Ardena, Oss, The Netherlands)

PO14 – Functional antibacterial polymer blends for 3D printing

Miché Daniels (Stellenbosch University, South Africa)

PO15 – Dead or alive: sequence determination and functional group analysis for polymers vs. proteins

Rebecca Gibkes (ATLAS, Amsterdam, The Netherlands)

PO16 – Quantitative assessment of 2D-LC analysis of polyolefins for multiway applications – calibration of the log M axis

Jan-Hendrik Arndt (Fraunhofer LBF, Darmstadt, Germany)

Po17 – Biobased and biodegradable polymers with a focus on sustainability and circular economy

Jana Falkenhagen (BAM, Berlin, Germany)

PO18 – From bench to mini – classification of technical lignins with NIR Friedrich Fink (BAM, Berlin, Germany)

PO19 – Multidimensional analytical protocols for branching analysis of complex polyolefins

Thandekile Siwela (Stellenbosch University, South Africa)

PO20— Molar mass distribution and chemical composition distribution of PS-b-PMMA block copolymers determined by diffusion ordered spectroscopy

Bastian Grabe (TU Dortmund, Germany)

PO21 – No lignins left behind—using sec for the quantification and molar mass characterization of technical lignins in black liquors

Margaritha Ritscher (BOKU University, Vienna, Austria)

PO22 – Size-exclusion chromatography—electrospray-ionization mass spectrometry to characterize end group and chemical distribution of poly(lactide-co-glycolide) co-polymers Masashi Serizawa (University of Amsterdam, The Netherlands)

PO23 - Describing chromatograms in two-dimensional liquid chromatography: an overview of chromatographic response functions

Jelle Alderden (University of Amsterdam, The Netherlands)

PO24 – Automated method development for liquid chromatography a forensic test case Esmee van der Lingen (University of Amsterdam, The Netherlands)

PO25 – Combining retention factor and retention index: a new approach for enhancing retention prediction using chemometrics

Jasmin Schwarte (University of Amsterdam, The Netherlands)

PO26 – Identifying optimal selectivity combinations for 2D-LC – an alternative selectivity screening method for heart-cut 2D-LC

Thijs Beekwilder (University of Amsterdam, The Netherlands)

PO27 - Characterization of complex polymer mixtures by multiple detection SEC: determination of molar masses and architecture from deconvoluted multimodal chromatograms

Gaëlle Pembouong (Sorbonne Université, Paris, France)


PO28 – Investigating the polymerization mechanism at work during ethyl cyanoacrylate fuming: a challenge for mass spectrometry

Mariska Banidol (Aix Marseille University, France)

PO29 – Comprehensive analysis of low-density polyethylene using analytical methods Jan-Hendrik Arndt (Fraunhofer LBF, Darmstadt, Germany)

PO30 – Evaluation of metal-organic matter interactions using asymmetric flow field-flow fractionation with nanofiltration membranes

Akhil Gopalakrishnan (Karlsruhe Institute of Technology, Germany)



Triple detection is a whole new ballgame. Our detectors for multi-angle light scattering, refractive index and differential viscosity represent the leading technology in their categories. When our three instruments are combined, they create an all-new level of capability that dramatically expands your characterization capabilities. It's an example of the whole exceeding the sum of its parts. Now, you can do more, see more, and know more. Simultaneously.

Triple detection combines the power of three—or more instruments to determine absolute molecular weights, sizes and viscosities.

Learn how triple detection can help your research team hit it out of the park at wyatt.com/Triple



wyatt.com

© 2025 Wyatt Technology. All rights reserved. All trademarks and registered trademarks are properties of their respective holders.

Baseball-Ad-WTE-148x210.indd 1 1/6/25 2:06 PM





Say Hello to

The HPLC Made for Tomorrow

New Agilent Infinity III LC Series

Our new HPLC generation is here—get more assistance for your daily HPLC routines, and achieve confidence in your results. Make smart investments, and make your lab more sustainable.



HPLC made for tomorrow www.agilent.com/lc/made-for-tomorrow











